# Does the movement pattern of non-visual eye movement during episodic vs semantic memory tasks correspond to Lévy Flights?

University of Osnabrück - Bsc. Fabienne Kock, Dr. Annette Hohenberger Spatial Cognition 2020/1 - Riga



#### Background

*Non-visual eye movements (NVEMs) during recall* give insight into mental processes (Hiscock and Bergstrom, 1981; Ehrlichman et al., 2007). Fixations have been mapped to active recall and saccades to mental search (El Haj and Lenoble, 2018; Ferreira et al., 2008). As such NVEMs seem to correlate the traversal of mental space during recall, with saccades showing the path.

Explicit recall is part of the *declarative memory* system comprised of episodic and semantic recall as well as future imagery. We examined whether activation of different forms of declarative memory cause different patterns in the NVEMs.

Furthermore, searching for memories in the mental space can be related to foraging for resources in the physical world. Since foraging is time consuming and energy costly it is likely that the pattern of NVEMs has some underlying *strategy*. One search strategy, which can optimize efficiency, are Lévy Flights with a step length corresponding to a Lévy distribution (Viswanathan et al., 2000):

 $p(x) \sim x^{-\alpha}$  with an exponent of  $1 < \alpha < 3$ 




Figure 2: Visual output of OpenFace (Baltrusaitis, 2018), with the eye-gaze vectors in green

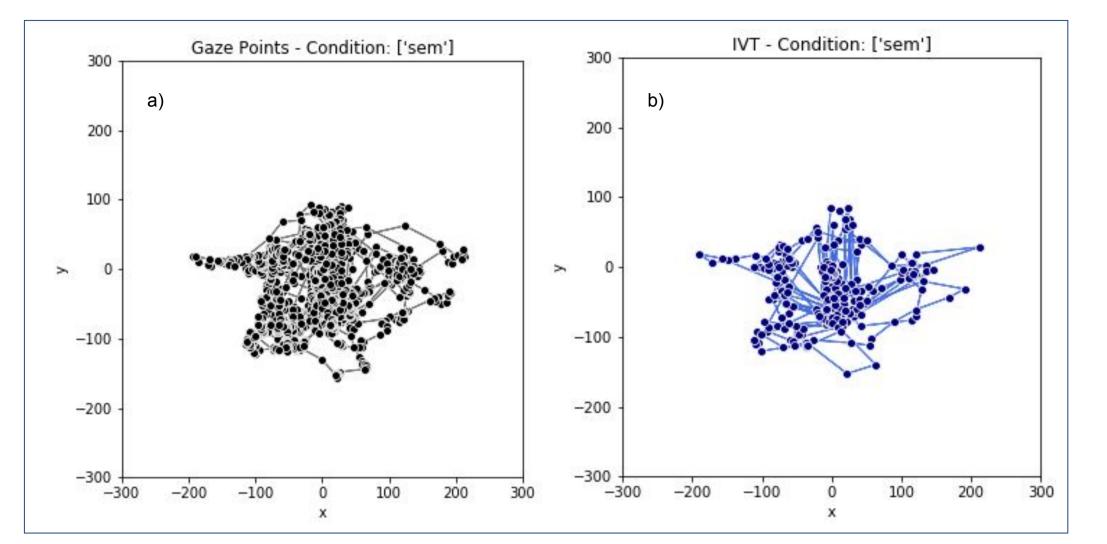


Figure 3: a) Visual path of raw gaze points and b) fixations of Subject 4 for the memory condition "semantic"

### Method

1) Extracting raw NVEM data from the videos using the open source tool OpenFace (Figure 2)

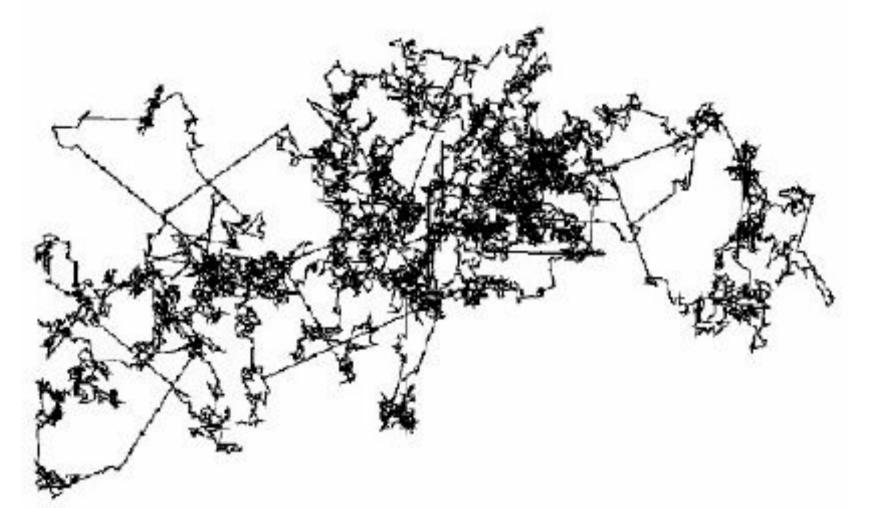


Figure 1: Trajectory of a Lévy Flight (Chechkin 2008)

#### **Objective**

To examine if there are differences in the patterns of NVEMs during different memory types and if there is some underlying strategy, we investigated the spatio-temporal distribution of the NVEMs during episodic and semantic memory tasks and calculated their correspondence to Lévy Flights. 2) Classification of fixations in raw NVEM data (Figure 3)

3) Calculation of the distance between fixations

4) Graphically fitting Lévy, lognormal, gamma, power law and normal distribution to the distance data for the individual memory conditions (Figure 4)

5) Calculation of Akaike's Information Criterion (AIC) for all distributions (Table 1)

6) Calculation of a lower boundary dist\_min via maximum likelihood estimate for the power law (Table 2)

7) Fitting the power law and lognormal distribution to the data above the lower boundary

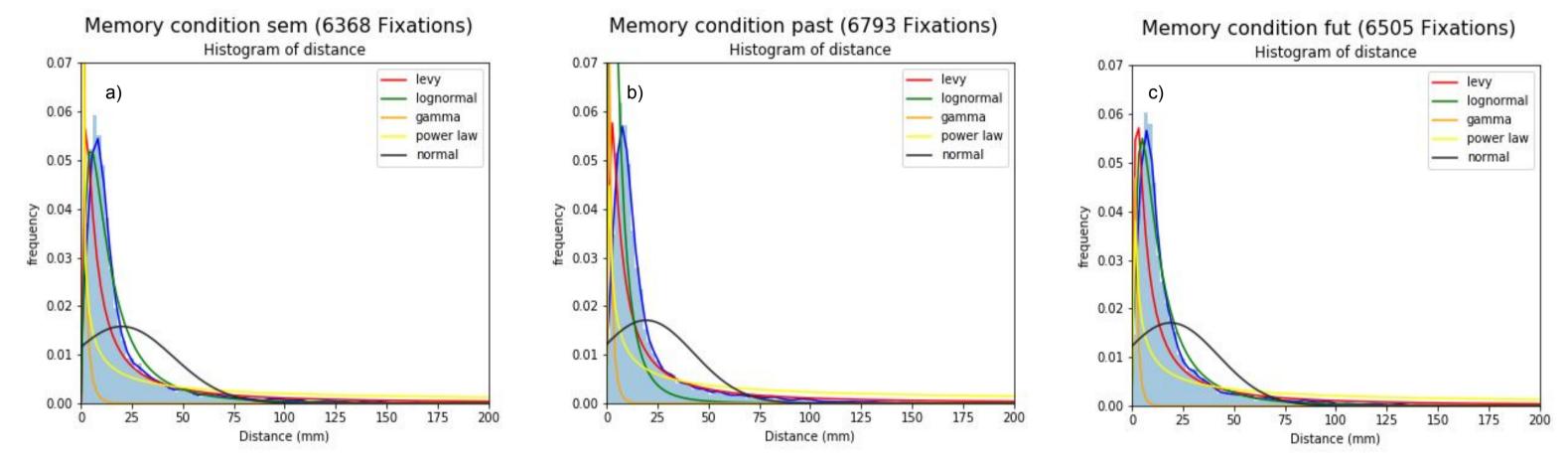


Figure 4: Lévy, lognormal, gamma, power law and normal distribution fit to the distance data for the a) semantic b) past and c) future memory conditions

#### Results

All memory conditions show a similarly positively skewed distribution for the saccade distance.

AIC indicates that the lognormal distribution fits the data for each memory condition best.

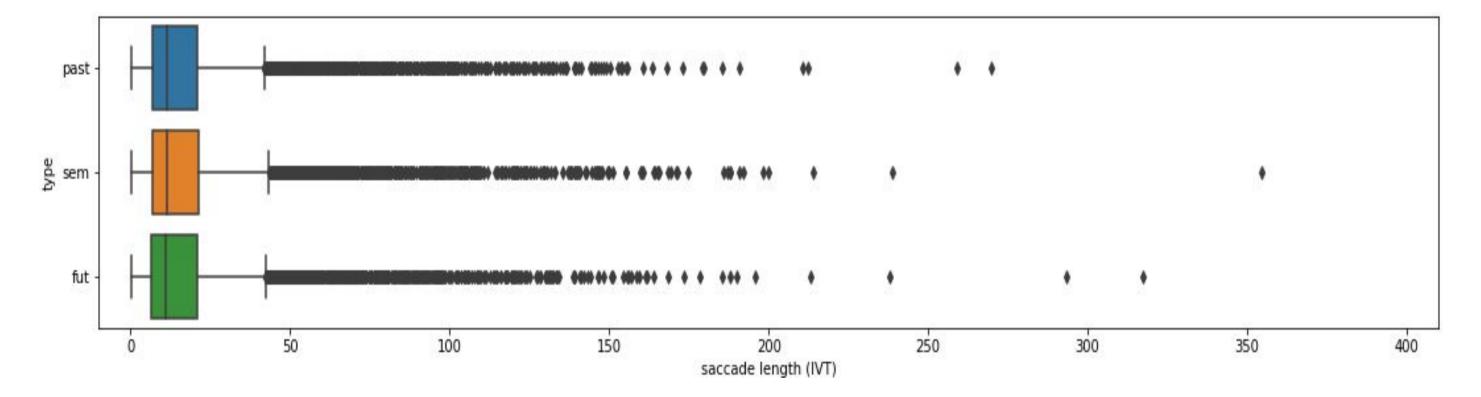


Figure 5: Boxplots of the calculated saccade distance of all participants for the three memory conditions (past, semantic, future)

A small estimated lower boundary for the data leads to a power law with an exponent in Lévy range  $(1 < \alpha < 3)$ 

Fitting the power law to the tail-data						
	Semantic	past	future			
Lower boundary	9.173592	9.654288	138.8049			
α	2.16	2.21	6.38			

Table 2: Bootstrapped minimum distance and exponent to maximize the goodness of fit of a power law distribution to the saccade tail-data

Akaike's Information Criterion							
	normal	lognormal	gamma	Lévy	Power law		
semantic	59192.43	49608.06	53080.16	53080.16	60350.53		
past	62086.98	52471.24	53471.73	56736.73	56341.56		
future	59474.35	50026.20	51213.00	53619.89	60634.27		

Table 1: Akaike's Information Criterion for the fit of the normal, lognormal, gamma, lévy and power law distribution onto the whole data

A power law distribution fits the data above an estimated lower boundary better than a lognormal distribution for all memory conditions.

Vuong Test						
	semantic	past	future			
one-sided	1	1	0.4656			
two-sided	2.5571e-20	3.3346e-19	0.9312			

Table 3: Vuong Test to check if both the power law and the lognormal distribution are equally far from the true tail-distribution (two-sided) and if the power law function is the better fitting tail-distribution (one-sided)

#### Conclusion

- Similar results across the three memory conditions lead to the conclusion that the memory retrieval process embodied by NVEM seems to be the same for all forms of declarative memory on some fundamental level.
- Since both the power law and the lognormal distribution are heavy tailed distribution, we can assume that heavy tailed distributions play a role in memory recall.

## Limitations

- While the NVEM was recorded during memory tasks the connection between the content of the recall and NVEMs has still to be made.
- The recording frequency of the NVEM is quite low with 25 Hz which may decrease the accuracy of the fixation identification
- OpenFace underestimates extreme eye-movements as such the raw NVEM data underestimates the actual NVEM and the fixations are closer together

#### References

Baltrusaitis, T., Zadeh, A., Lim, Y. C., and Morency, L.-P. (2018). Openface 2.0: Facial behavior analysis toolkit. In IEEE International. Conference on Automatic Face & Gesture Recognition, pages 59-66.

Ehrlichman, H., Micic, D., Sousa, A., and Zhu, J. (2007). Looking for answers: Eye movements in non-visual cognitive tasks.Brain and Cognition, 64(1):7-20

El Haj, M. and Lenoble, Q. (2018). Eying the future: Eye movement in past and future thinking.Cortex, 105:97-103

Ferreira, F., Apel, J., and Henderson, J. M. (2008). Taking a new look at looking at nothing. Trends in Cognitive Sciences, 12(11):405-410

Hiscock, M. and Bergstrom, K. J. (1981). Ocular motility as an indicator of verbal and visuospatial processing. Memory & Cognition, 9(3):332-338

Patten, K. J., Greer, K., Likens, A. D., Amazeen, E. L., and Amazeen, P. G. (2020). The trajectory of thought: Heavy-tailed distributions in memory foraging promote efficiency, volume 48. Springer

Viswanathan, G., Afanasyev, V., Buldyrev, S. V., Havlin, S., Da Luz, M., Raposo, E., and Stanley, H. E. (2000). L´evy flights in random searches. Physica A: Statistical Mechanics and its Applications, 282(1-2):1-12